



PRODUCT GUIDE 2021

Contents

Superior Family Range4
Featheredge Fencing & Gates
Garden Gates 10
Palisade Gates & Fencing11
Decorative Fencing 12
Elite Range13
Arbours & Arches 18
Pergola Projects20
Trellis
Landscaping & Composters27
Posts and Accessories29
Accessories31
Metpost
Post Supports and Accessories
Additional Information36
Stockist information



Our fantastic cover star for 2021 is Bonnie, the Bearded Collie from Kent. We would like to thank her owner Katie for letting us use her image which also just happens to feature our fabulous Flower Circle!

"There is no question climate change is happening. The only argueable point is what part humans are playing in it" David Attenborough

FORESTS FOR ALL FOREVER

At Grange we value our planet and firmly believe that *everyone* is responsible for helping look after it. This is why we source all of the timber used in our products from FSC® certified forests.

For more information on FSC® and what they do visit www.fsc-uk.org

FSC

FSC®

The FSC® logo identifies products which contain wood from well managed forests certified in accordance with the rules of the Forest Stewardship Council® FSC®.



Welcome to Grange

Having been in the industry for over 150 years we know a thing or two about fencing and decorative garden timber, but this doesn't make us complacent.

We will always strive to deliver you the very best quality products. Even during a very challenging year like 2020, Grange continues to develop and innovate products. This includes the market leading Superior Family of panels, which we are pleased to announce has a new member for 2021.

In addition to the exciting new products, we continue to deliver those items which you love and are favoured by top gardeners that add a real wow-factor to your garden.



PRESENTS: THE HISTORY OF EVOLUTION



LOOKS BETTER BUILT STRONGER LASTS LONGER

THE FAMILY HAS GROWN

IT'S TIME TO WELCOME THE SUPERIOR CLOSEBOARD PANEL TO THE FOLD.

LOOKS BETTER, BUILT STRONGER, LASTS LONGER.

SUPERIORC'BOARD

SUPERIOR CLOSEBOARD PANEL

Revolutionising the closeboard panel market. The Superior Closeboard panel is constructed in a fully mortice and tenon jointed frame, which features an integrated capping rail and fine sawn timber boards for a premium look.

 Pressure Treated Golden Brown:

 H90
 × W183 × D3 cm | GSCB3

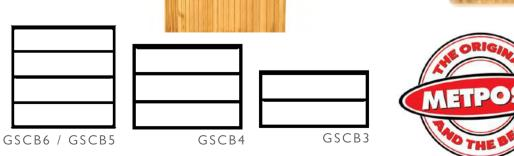
 H120 × W183 × D3 cm | GSCB4

 H150 × W183 × D3 cm | GSCB5

 H180 × W183 × D3 cm | GSCB6

Pack size: 26

For this product we recommend: POST RANGE | **PO***





ISUPERIORLAP



SUPERIOR LAP PANEL


Constructed using double waney edge slats that are secured into a neat fully mortice and tenon jointed frame, making it stronger than any traditional panel before.

Pressure Treated Golden Brown:

H60 x W183 x D4 cm | GSL2
H90 x W183 x D4 cm | GSL3
H120 x W183 x D4 cm | GSL4
H150 x W183 x D4 cm | GSL5
H180 x W183 x D4 cm | GSL6

Pressure Treated Green:

H60 × W183 × D4 cm | **GSLG2** H90 × W183 × D4 cm | **GSLG3** H120 × W183 × D4 cm | **GSLG4** H150 × W183 × D4 cm | **GSLG5** H180 × W183 × D4 cm | **GSLG6**









SUPERIOR BOW TOP LAP PANEL

An added twist to a simple design, constructed using double waney edge slats that are secured into a neat arched shaped rebated frame.

Pressure Treated Golden Brown: H180 × W183 × D4 cm | GSLBT6

Matching gate available: **GSLBTGT**

Supplied as singles

For this product we recommend: POST RANGE | **PO***

2		-
	1	-
	1	
	-	
2.00	7.1	-
- i		
	-	



SUPERIOR LATTICE

The latest member of the Superior lap family, this stunning panel is the perfect combination of strength and beauty. The fully mortise and tenon jointed frame secures double waney edge slats, which are complimented with an eye-catching lattice top.



AETPOS

Pressure Treated Golden Brown: H180 × W183 × D4 cm | GSLLT6

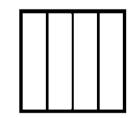
Supplied as singles

For this product we recommend: POST RANGE | **PO***



PROFESSIONAL LAP PANEL

A stronger panel with three battens and a fully rebated construction. Comes in three colours to be as stylish as it is sturdy.



3 BATTENS ON BACK

Pack Size: 19

For this product we recommend: POST RANGE | PO* / PO*G



BOW TOP SIDE ENTRY LAP GATE

The Grange Side Entry Arched Lap Gate is a great addition to the range and is a great addition to a

run of Grange Lap Fencing. **Pressure Treated Golden Brown:.** H180 x W90 x D3.8cm | **GSLBTGT**

Supplied as singles

Pressure Treated Golden Brown:

H90 x W183 x D4 cm | **GNPL3** H120 x W183 x D4 cm | **GNPL4** H150 x W183 x D4 cm | **GNPL5** H180 x W183 x D4 cm | **GNPL6**



Pressure Treated Green:

H90 × W183 × D4 cm | **GNPL3G** H120 × W183 × D4 cm | **GNPL4G** H150 × W183 × D4 cm | **GNPL5G** H180 × W183 × D4 cm | **GNPL6G Pressure Treated Dark Brown:** H90 × W183 × D4 cm | **WNPL3** H120 × W183 × D4 cm | **WNPL4** H150 × W183 × D4 cm | **WNPL5** H180 × W183 × D4 cm | **WNPL5**

SIDE ENTRY LAP GATE

The Grange Side Entry Lap Gate is a great addition to a run of Grange Lap fencing. Made from waney edge slats and can be hung from either side.

Pressure Treated Golden Brown: H181.5 x W90 x D3.8 cm | **SEL6** Supplied as singles



METPOST

You might also need....

We recommend post ranges **PO*** or **PO*G** with the Superior Lap Panel range and **CHBGKIT** for use with the Side Entry Lap Gate.

FEATHEREDGE FENCING & GATES



STANDARD FEATHEREDGE PANEL

A stunning panel which is fully framed and features 22 x 100mm wide, featheredge boards and a capping rail.

Golden Brown:

H92 × W183 × D5 cm | **SFEP3** H122 × W183 × D5 cm | **SFEP4** H152 × W183 × D5 cm | **SFEP5** H182 × W183 × D5 cm | **SFEP6 Pressure Treated Green:** H92 × W183 × D5 cm | **SFEP3G** H122 × W183 × D5 cm | **SFEP4G** H152 × W183 × D5 cm | **SFEP4G** H182 × W183 × D5 cm | **SFEP5G** H182 × W183 × D5 cm | **SFEP6G** Pack Size: 14


| PO* / PO*G

For this product we recommend:

POST RANGE



SFEP6 / SFEP5 SFEP6G / SFEP5G



SFEP4 / SFEP3 SFEP4G / SFEP3G



WESTON FEATHEREDGE

This panel is constructed using 24×100 mm wide featheredge boards in a full frame with capping rail. **Dark Brown:**


H93 x W183 x D5.5 cm | **WCB3** H123 x W183 x D5.5 cm | **WCB4** H153 x W183 x D5.5 cm | **WCB5** H183 x W183 x D5.5 cm | **WCB6**

Pressure Treated Green:

H93 x W183 x D5.5 cm | **WCB3GRN** H123 x W183 x D5.5 cm | **WCB4GRN** H153 x W183 x D5.5 cm | **WCB5GRN** H183 x W183 x D5.5 cm | **WCB5GRN** Pack Size: 14

Pack Size: 14

For this product we recommend: POST RANGE | PO* / PO*G

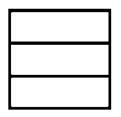


WCB6 / 5 WCB6GRN WCB5GRN

'	*	Ŭ	-	Ū	Ŭ		
							٦
							I
							7

WCB4/3 WCB4GRN WCB3GRN









TRADE FEATHEREDGE

This semi-framed panel is constructed using 18×125 mm wide featheredge boards and includes a capping rail.

Pressure Treated Golden Brown:

H93 x W183 x D5.5 cm | **FETRADE3** H123 x W183 x D5.5 cm | **FETRADE4** H153 x W183 x D5.5 cm | **FETRADE5** H183 x W183 x D5.5 cm | **FETRADE6**

Pressure Treated Green:

H93 × W183 × D5.5 cm | **FETRADE3G** H123 × W183 × D5.5 cm | **FETRADE4G** H153 × W183 × D5.5 cm | **FETRADE5G** H183 × W183 × D5.5 cm | **FETRADE6G**

Pack Size: 18

For this product we recommend: POST RANGE | PO* / PO*G

GARDEN GATES



For this product we recommend: POST RANGE | PO8G | CHBGKIT HINGE SET

ARCHED FEATHEREDGE GATE

The Arched Featheredge Gate is ideal for use in conjunction with all Grange Featheredge Panels. **Pressure Treated Green:** H180 x W90 x D6.2 cm | **AFG6** Supplied as singles





For this product we recommend: POST RANGE | PO8G HINGE SET | CHBGKIT / SEIRON

TONGUE & GROOVE **LEDGED** & **BRACED GATE**

The sturdy tongue and groove structure provides the gate with its strength and durability.

Pressure Treated Green: H180 x W90 x D5.2 cm | **TGLBG** Supplied as singles





For this product we recommend: POST RANGE | PO8 HINGE SET | CHBGKIT / SEIRON



is a heavy duty gate which benefits from a sturdy mortise and tenon jointed frame.

Pressure Treated Golden Brown: H184 x W90 x D3.8 cm | **SEAR6**

Supplied as singles





For this product we recommend: POST RANGE | **PO**8 HINGE SET | CHBGKIT

CLOSEBOARD GATE

A classic vertical board gate with a fresh new look. Reengineered with fine sawn timber for a smooth and premium finish.

Pressure Treated Golden Brown: H181.5 x W90 x D3.8 cm | **SEC6**

Supplied as singles





How to hang a Timber Gate Measuring for a timber gate When measuring for a gate remember to add the two post sizes to the gate size and a further 20mm overall spacing to allow the gate to freely open and close Free standing posts for 6' gates should be at least 100 x 100mm (4" x 4"). Supported posts, either with a top cross member or at the sides, may be smaller. If using a top cross member, it should be at least 2m (6' 6") off ground level. The hole size for each post should be 600mm deep and 300mm wide. Concrete in the posts with MetCrete or a similar post fix concrete. Posts may also be fixed to an existing wall. Ensure the posts are vertically parallel before attempting to fit the gate. Fitting the gate Position the gate between the posts and place some 50mm packers under it. Allow for any unevenness in the ground when the gate is opened. Fit the latch to the gate at the preferred height and in a position where the gate can support the screws. Fit the Now place wedges either side of the gate to even out the gaps either side and to hold the gate in place while fitting the hinges (3). Fit the hinges, taking care to ensure that the gate opens as intended. Remove all spacers and wedge and check that the gate swings freely. eep to the post Finally, fit a gate stop to the frame/post to protect the hinges and latch from damage



Palisade Gates & Fencing



ROUND TOP PALISADE GATE

Our traditional Round Top Palisade Gate can be used alongside the Round Top Palisade Fence Panel.

Pressure Treated Green:

H90 x W90 x D4 cm | **RTPGT** Supplied as singles For this product we recommend: POST RANGE | **RTPPOST**



ROUND TOP PALISADE PANEL

Ideal for constructing a new fence run or repairing an existing one, making your garden a private space to relax in. **Pressure Treated Green:** H902 x W180 x D4.4 cm | **RTP09** H120 x W180 x D4.4 cm | **RTP12** Pack size: 18 - pales per panel: 13 - pales dimension: 1.4cm x 6.5cm - gap between slats: 6.6cm





PALE GATE

The Pale Gate is great to use with a variety of styles of fencing.

Pressure Treated Green: H90 x W90 x D4.5 cm | PALEG0991 Supplied as singles For this product we recommend: POST RANGE | PO6G HINGE SET | THKIT



SOLID INFILL PATH GATE

A gate with simple, clean lines crafted from planed timber with the option to hang from either side.

Pressure Treated Green:

H90 x W90 x D4.5 cm | **SOLPALGT** Supplied as singles

For this product we recommend: POST RANGE | PO6G HINGE SET | THKIT

DOME LEDGED & BRACED PATH GATE

A domed top gate with a simple yet rustic feel, ideal to use along a pathway or entrance.

Pressure Treated Green:

H105 x W90 x D3.6 cm | **DOMLBGT**

Supplied as singles For this product we recommend: POST RANGE | PO6G HINGE SET | THKIT



PALISADE TULIP GATE

This gate has been designed to blend seamlessly with the Tulip Palisade Fence Panel.

Pressure Treated Golden Brown: H90 × W87.5 × D4.8 cm | PALGT3 Supplied as singles For this product we recommend: POST RANGE | PALEPTULS HINGE SET | THKIT



PALISADE PANEL TULIP

Manufactured from finely sawn timber, the Tulip offers a stylish but modest design of fencing for your garden or parameter.

Pressure Treated Golden Brown:

H90 x W183 x D3.5 cm | **PALTUL3** Pack size: 20

- pale width: 7.5cm
- pales thickness: 1.6cm
- gap between slats: 9.2cm



YOU MIGHT ALSO NEED.... Hinge sets

See page 30

Decorative Fencing





ARCADIAN PANEL

This innovatively designed, high-quality garden fence has a simple, yet practical design and will fit perfectly into your garden's natural aesthetic. Thanks to it's simple hit & miss construction, it is not only visually appealing, it also has a solid structure and offers a high degree of privacy. A Vintage Grey treatment creates a high-quality garden fence that is very sturdy, durable and is protected against rot and decay.

This stylish garden fence is ideal for setting the periphery of your property and will be an attractive addition to your garden.

It should be noted that, due to the nature of the treatment, colours may vary from the image shown.

Vintage Grey:

H180 x W180 x D4.1 cm | **ARCGRY61** Supplied as singles

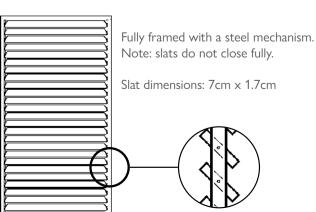
ADJUSTABLE GARDEN SCREEN

Add a personal touch to your garden with this adjustable screen. Use with slats open, or tilt slats to create privacy and allow for sunlight to reflect in different directions around your garden.

Pressure Treated Green:

H180 x W90 x D8 cm | **ASGS**

Supplied as singles







Elite Range



ELITE MELOIR PANEL

Offers a quirky decorative design to suit many styles of garden settings.

Pressure Treated Green:

H90 x W180 x D4 cm | **ELTMLPAN09** H105 x W180 x D4 cm | **ELTMLPAN11** H150 x W180 x D4 cm | **ELTMLPAN15** H180 x W180 x D4 cm | **ELTMLPAN18**

Supplied as singles For this product we recommend: POST RANGE | EPO* / POH*



ELITE ST CARNE DOME PANEL

An elegant panel with a classic domed top and contrasting straight cut slats that are planed, rounded and grooved for an extra decorative look.

Pressure Treated Green: H180 x W180 x D4 cm | **ESMDOME**

Supplied as singles For this product we recommend: POST RANGE | EPO* / POH*





ELITE ESPRIT PANEL

Offers a simple design with high levels of privacy, slats are planed, rounded and grooved and are secured into a rebated frame.

Pressure Treated Green:

H90 × W180 × D4 cm | **ESMSQ09** H120 × W180 × D4 cm | **ESMSQ12** H150 × W180 × D4 cm | **ESMSQ15** H180 × W180 × D4 cm | **ESMSQ18** Supplied as singles For this product we recommend: POST RANGE | **EPO* / POH***



ELITE LUNAIRS PANEL

The sturdy timber slats are planed, rounded and grooved for a superior finish. The unique style and arched top creates a decorative run of fencing.

Pressure Treated Green:

H120 x W180 x D4 cm | **ELITEPL12** H150 x W180 x D4 cm | **ELITEPL15** H180 x W180 x D4 cm | **ELITEPL**

Supplied as singles For this product we recommend: POST RANGE | EPO* / POH*

ELITE RANGE



ELITE LILLE PANEL

This panel features straight cut slats that are smooth for a clean feel. The horizontal style trellis top adds an ontrend twist to this simple panel.

Pressure Treated Green: H180 x W180 x D4 cm | **ELTLP18** Supplied as singles For this product we recommend: POST RANGE | EPO* / POH*



ELITE ESPRIT GATE

This gate offers a simple, decorative design ideal for use with the matching Elite St Esprit Fence Panel.

Pressure Treated Green: H180 x W90 x D4.5 cm | **ESMSQGT** Supplied as singles For this product we recommend: POST RANGE | EPO8 / EPO84 HINGE SET | CHBGKIT / SEIRON

You might also need....

Elite Panel Side Strip - use two strips per panel to bulk up the width of the Elite panel to fit into already pre-set concrete posts.



ELITE MALO PANEL

Created from sturdy horizontal slats and lattice top that features a quality planed, rounded and grooved timber finish.

Pressure Treated Green:

H120 x W180 x D4 cm | **ELITEPM12** H150 x W180 x D4 cm | **ELITEPM15** H180 x W180 x D4 cm | ELITEPM18 Supplied as singles

For this product we recommend: POST RANGE | EPO* / POH*





ELITE LUNAIRS GATE

A premium gate featuring an arched chevron design that can be hung from either side. Use with the Elite Lunairs Fence Panels to create a co-ordinated run of fencing.

Pressure Treated Green: H180 x W90 x D4.5 cm | ELITEPLGT Supplied as singles For this product we recommend: POST RANGE | EPO8 / EPO84



ELITE ST MELOIR GATE

Offers a simplistic yet decorative design of a domed edged and grooved trellis. Easily hung from either side, the gate features a fully mortise and tenon jointed frame.

Pressure Treated Green:

H180 x W90 x D4.5 cm | **ELTMLGT** H98.5 x W90 x D4.5 cm | ELTMLGT3 Supplied as singles For these products we recommend: POST RANGE | EPO*



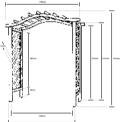
ELITE PORTICO ARCH

Unique design with a curved roof and lattice style trellis side panels - a stylish solution for any garden space. The space for hanging baskets will enhance a path, or it can be used as a

standalone feature. Posts: 6cm sq. Will fit paths: up to 180cm wide

Holes in trellis: 12cm

Weight: 55kg



Pressure Treated Green:

H244 x W210 x D112.5 cm | **ELITEPORTE**

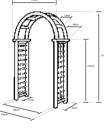


ELITE GRANVILLE 🔎 ARCH

Classic look, strong and robust. This arch is suitable as a free standing structure on either a path or garden space. The square trellis sides are ideal for climbing plants.

Posts: 7cm sq. Will fit paths: Up to 105cm wide

Weight: 44kg



Pressure Treated Green: H273 x W125 x D60 cm | EGA

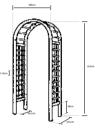


ELITE GARDEN ARCH

A subtle arch creates an attractive garden structure. Square trellis sides are complemented by a curved top.

Posts: 4.5cm sq. Will fit paths: Up to 90cm wide

Weight: 20kg



ELITE SQUARE

Ideal for creating a modern

MEDIUM

PLANTER

Pressure Treated Green: H254 × W100 × D44.5 cm | **ELITEARCH**



ELITE RECTANGULAR PLANTER

Robust planter ideal for planting displays, or growing vegetables. The smooth timber is planed and heavy duty. **Pressure Treated Green:**

H30.2 x W120 x D40 cm | **ERP**







Heavy duty large square planter which is ideal for planting displays in your garden.

Pressure Treated Green: H36 x W50 x D50 cm | **ESLP**

Contemporary Range



CONTEMPORARY VOGUE PANEL

The Contemporary Vogue Panel is constructed with a fully mortise and tenon jointed frame and slats on both sides for ultimate privacy.

Pressure Treated Green: H180 x W180 x D4.5 cm | **CONVPAN6** H120 x W180 x D4.5 cm | CONVPAN4

Supplied as singles For these products we recommend: POST RANGE | EPO* / EPO*4



H180 x W180 x D4.5 cm | **CONATCHGRY61**

Pressure Treated Green:

H180 x W180 x D4.5 cm | **CONATCHGRN61**



CONTEMPORARY PANEL

Made to an new and improved specification, this heavyweight fence panel combines a contemporary design with strength, making this the perfect fence for the modern garden.

Pressure Treated Green:

H179 x W179 x D4.5 cm | **CONPAN6** Supplied as singles For these products we recommend: POST RANGE | EPO* / EPO*4



CONTEMPORARY ATCHAM PANEL

A heavyweight fence panel that combines the functionality and look of the Contemporary Vogue Panel with the added feature of a horizontal style trellis top to create a modern twist on an already popular panel. Supplied as singles

For these products we recommend: | EPO* / EPO*4 POST RANGE



CONTEMPORARY VOGUE

GATE

Constructed using a mortise and tenon jointed frame and slats on both sides of the gate for security and durability.

*Ironmongery not included

Pressure Treated Green:

H180 x W90 x D4.5 cm | CONVGT

Supplied as singles For these products we recommend: POST RANGE | EPO* / EPO*4



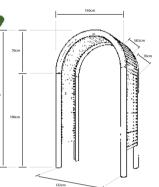


CONTEMPORARY ARCH

The chunky arched top, posts and slat are planed, rounded and chamfered fo ^{**} a modern look.

Pressure Treated Green:

H260 x W150 x D70 cm | **CONTARCH**



Weight: 74kg

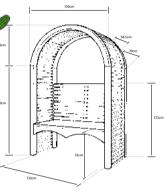


CONTEMPORARY ARBOUR

This striking arbour combines modern straight lines and a classic curved roof, created using quality finger joints.

Pressure Treated Green:

H220 x W150 x D70 cm | **CONTARB**



Weight: 90kg



SQUARE CONTEMPORARY PLANTER

This robust square planter is a perfect addition to the Grange Contemporary Vogue Fence Panel and structures range.

Pressure Treated Green: H50 x W50 x D50 cm | **CONPLSQ**



RECTANGULAR CONTEMPORARY PLANTER

Perfect as a showpiece on a patio or decking area. Designed to match the Contemporary Collection.

Pressure Treated Green: H33 × W120 × D50 cm | **CONPLREC**



TALL CONTEMPORARY PLANTER

A modern planter designed to complement the Contemporary Vogue Fence Panel and structures.

Pressure Treated Green:

H72 x W40 x D40 cm | CONPLTL

ARBOURS & ARCHES

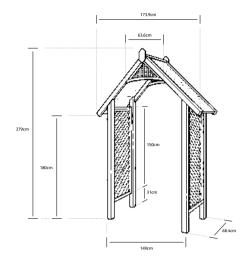


VALENCIA ARCH

A strong and robust arch with diamond trellis sides and a slatted roof finished with pointed finials. This classic design is ideal for accentuating any garden path.

Pressure Treated Green:

H279 x W173.9 x D72.2 cm | **VALARCH**

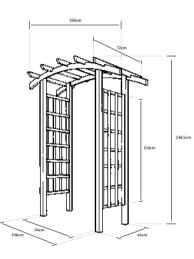


BOW TOP ARCH

Decorative square trellis sides to enhance any garden space. The structure is ideal for creating an impressionable pathway or as a decorative garden feature.

Pressure Treated Green:

H248.5 \times W160 \times D72 cm | BTA





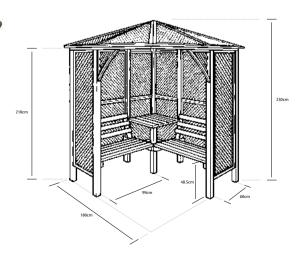


VALENCIA CORNER ARBOUR

A structure ideal for creating a sheltered dining area or a relaxing seating area. The lattice trellis design creates a truly classic structure.

Pressure Treated Green:

H230 x W200 x D200 cm | **VALCORARB**

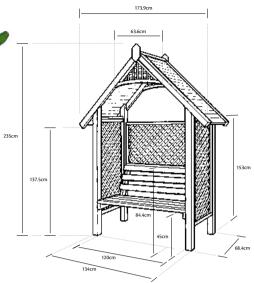




VALENCIA ARBOUR

This classic arbour is designed with diamond trellis sides and back to support climbing plants. The slatted roof provides extra protection from the sun you to sit back and relax.

Pressure Treated Green: H235 x W173.9 x D68.4 cm | **VALARB**

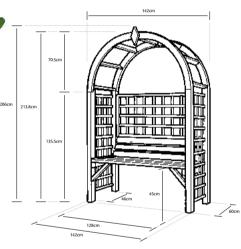


MONTBELLO ARBOUR

A large and inviting structure with an attractive bow shaped roof. This versatile structure is ideal for both contemporary and traditional gardens alike.

Pressure Treated Green:

H213.8 x W142 x D60 cm | **MONTARB**



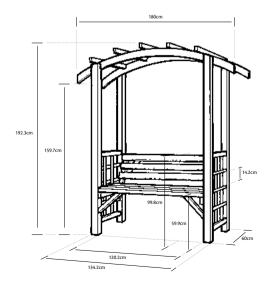




ROMANA ARBOUR

A simple structure that will add to the appearance and character of your garden. The comfortable bench is ideal for you to sit and relax, whilst the half trellised sides are perfect for supporting climbing plants.

Pressure Treated Green: H192.3 × W180 × D87 cm | ROMARB



BACK TO CONTENTS

Pergola Projects

PERGOLAS ARE BEAUTIFUL STRUCTURES THAT CAN TRANSFORM YOUR OUTDOOR AREA, CREATING A LIVING SPACE WHICH IS IDEAL FOR ENTERTAINING FRIENDS AND FAMILY, OR SIMPLY RELAXING AFTER A LONG DAY.



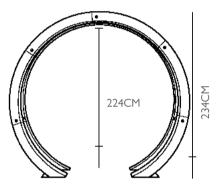
FREE STANDING FLOWER CIRCLE

The contemporary Flower Circle is constructed using two rounded beams closely connected with stainless steel rods to create a sculptural archway.

Pressure Treated Green:

H234.4 x W246.7 x D27 cm | **FSFCIRC**

 $\label{eq:H234.4} H234.4 \times W246.7 \times D27 \ cm \mid \textbf{FSFCIRCSPK} \ (\mbox{with ground spikes}) \\ H234.4 \times W246.7 \times D27 \ cm \mid \textbf{FSFCIRCBDA} \ (\mbox{with bolt downs}) \\ \end{array}$



AS FEATURED ON THE ALAN TITCHMARSH ITV SHOW 'LOVE YOUR GARDEN'

TIMBER THICKNESS: 9.5CM X 4.4CM WEIGHT: 42KG

APOLLO PERGOLA

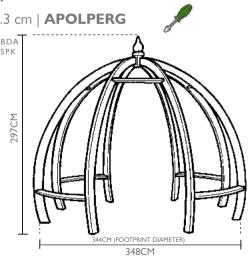
A distinctively designed dome shaped structure that will give your garden a contemporary feel. As a centrepiece, it can provide a focal point for fountains, ornaments or a picnic area.

Pressure Treated Green:

H260.7 x W348.5 x D344.3 cm | **APOLPERG**

ADDITIONAL: FLOWER CIRCLE BOLT DOWN | FWBDA FLOWER CIRCLE SPIKE | FWSPK

Weight: 100kg





CAROUSEL PERGOLA

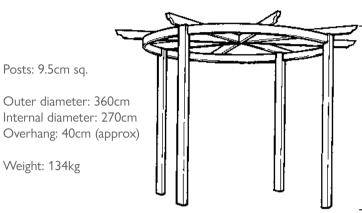
A timeless garden structure. The curves of the top beam reflect the natural shapes in your garden, whilst providing an effective frame for a garden feature beneath.

Pressure Treated Green:

√₁,

FSC

H279.8 x W363.4 x D363.4 cm | **PKITCRAG**





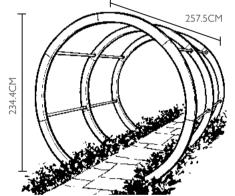


FLOWER WALK

An eye-catching and contemporary design which gives an attractive outline to your garden path.

Pressure Treated Green:

H234.4 x W246.7 x D257.5 cm | **FLWCCL (No Fixings)** H234.4 x W246.7 x D257.5 cm | **FLWCCLB** (Bolt Down Fixings) $H234.4 \times W246.7 \times D257.5 \text{ cm} \mid \textbf{FLWCCLC}$ (Ground Spike Fixings)



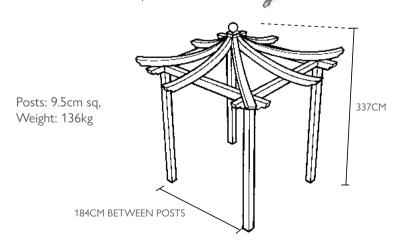
Gap between circles: 120cm . Weight: 67kg

DRAGON PERGOLA


An oriental inspired Dragon Pergola which creates an interesting dimension for any garden. The pergola acts as an effective frame for a flower display or water feature.

Pressure Treated Green:

H337.8 × W281.2 × D281.2 cm | **PKITDRGNA**



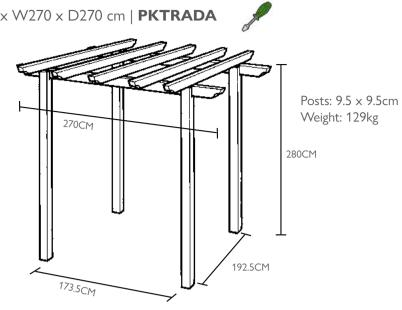




TRADITIONAL PERGOLA

Ideal for use on a lawn or patio area. Great for growing climbing plants and roses.

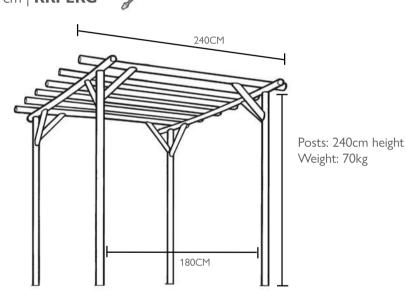
Pressure Treated Green: H279.8 x W270 x D270 cm | **PKTRADA**




RUSTIC ROSE PERGOLA

Ideal for use on a lawn or patio area. Great for growing climbing plants and roses.

Pressure Treated Green: H252 × W240 × D240 cm | **RRPERG**

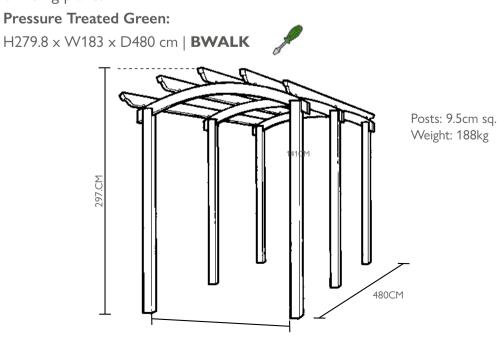






BOWED WALKWAY

This elegant pergola offers a beautiful framework upon which to grow your climbing plants.



Trellis



ELITE SQUARE LATTICE

The trellis is planed, chamfered and grooved providing a beautiful decorative finish. It will fit in with many styles of gardens allowing you to use your imagination.

Pressure Treated Green:

H30 × W180 × D4 cm | **ELTSQL1** H60 × W180 × D4 cm | **ELTSQL2** H90 × W180 × D4 cm | **ELTSQL3** H120 × W180 × D4 cm | **ELTSQL4** H180 × W180 × D4 cm | **ELTSQL6**

Supplied as singles

MATCHING PRODUCTS

Our Elite Square Lattice is ideal for climbing plants and roses. For the ultimate cottage garden style, team this with our Valencia Arbour, which features lattice trellis sides and back, as well as a traditional pitched roof.



ELITE ST MELOIR BOW TOP LATTICE

The trellis is planed, chamfered and grooved providing a beautiful decorative finish for multiple uses.

Pressure Treated Green:

H60 x W180 x D4 cm | **ELITEMLT2** H105 x W180 x D4 cm | **ELITEMLT4** H180 x W180 x D4 cm | **ELITEMLT6** Supplied as singles




SQUARE BADMINTON TRELLIS

Great as a fence top, privacy screen or supporting climbing plants. The Badminton Trellis is manufactured from fine sawn timber that provides a smooth and exceptional finish. - trellis holes: 4.5cm sq.

- slats: 1.5cm
- total thickness: 3cm

Pressure Treated Golden Brown: H62 x W183 x D3 cm | BADSQ61 Pack size: 5



FAN HEAVY DUTY TRELLIS

This fan shape trellis allows plants to be supported in a more interesting and natural shape with a new and improved, fine sawn timber finish.

Pressure Treated Golden Brown:

H180 x W95 x D3 cm | **HDFAN** H111 x W61 x D3 cm | **HDFANM4** Pack size: 5



DOME TOP TRELLIS

This trellis is ideal for using in conjunction with fencing and pergolas. The larger size can also be used for wall mounting.


- thickness: 3cm
- trellis holes: 10.7cm x 11.8cm
- height to shoulder: 34.5cm

Pressure Treated Golden Brown:

H56 x W183 x D3 cm | **DTT110** Pack size: 5

You might also need....

6" Trellis Capping Rail See page 31




HEAVY DUTY SQUARE TRELLIS GREEN

This heavy duty trellis with a robust frame is ideal for supporting climbing plants. The fine sawn timber provides a smooth, superior finish.

- trellis thickness: 3cm
- batons: 3.2 x 1.5 cm

Pressure Treated Green:

H32 × W183 × D3 cm | **HDT1G** H61 × W183 × D3 cm | **HDT2G** H90 × W183 × D3 cm | **HDT3G** H120 × W183 × D3 cm | **HDT4G** H181 × W183 × D3 cm | **HDT6G** Pack size: 5



HEAVY DUTY SQUARE TRELLIS GOLDEN

This heavy duty trellis with a robust frame is ideal for supporting climbing plants. The fine sawn timber provides a smooth, superior finish.

- trellis thickness: 3cm - batons: 3.2 x 1.5 cm

Pressure Treated Golden Brown:

H32 × W183 × D3 cm | **HDT1** H61 × W183 × D3 cm | **HDT2** H90 × W183 × D3 cm | **HDT3** H120 × W183 × D3 cm | **HDT4** H151 × W183 × D3 cm | **HDT5** H181 × W183 × D3 cm | **HDT5** H181 × W183 × D3 cm | **HDT6** Pack size: 5

Trellis



SQUARE HIGHGROVE TRELLIS

This trellis has a rebated double frame for extra strength and manufactured from fine sawn timber for an extra smooth finish. Ideal as a privacy screen.

- trellis holes: 4.5cm sq. **Pressure Treated Golden Brown:** H32 x W183 x D4 cm | **HSQ1** H61 x W183 x D4 cm | **HSQ2** Pack size: 5



LILLESHALL LATTICE TRELLIS

This trellis is ideal as a privacy screen to zone off areas within the garden. Along with style, this trellis has a strong rebated frame structure.

- lattice dimension: 2cm x 8mm

- trellis holes: 2cm sq.

Pressure Treated Green:

H30 × W183 × D3 cm | **LILLAT03** H60 × W183 × D3 cm | **LILLAT06** H90 × W183 × D3 cm | **LILLAT09** H120 × W183 × D3 cm | **LILLAT12** H150 × W183 × D3 cm | **LILLAT15** H180 × W183 × D4.5 cm | **LILLAT18** Supplied as singles



MADELEY LATTICE TRELLIS

Ideal for mounting or as a fence panel top, this design has a sturdy 45 mm thick rebated frame.

- lattice dimension: 4cm x 8mm
- trellis holes 7cm sq.

Pressure Treated Green:

H30 x W180 x D4.5 cm | **MADLAT03** H60 x W180 x D4.5 cm | **MADLAT06** H90 x W180 x D4.5 cm | **MADLAT09** H120 x W180 x D4.5 cm | **MADLAT12** H150 x W180 x D4.5 cm | **MADLAT15** H180 x W180 x D4.5 cm | **MADLAT18** Supplied as singles





ALDERLEY DOME LATTICE TRELLIS

An attractive joint framed trellis available in varying shapes and sizes and part of the Valencia Garden Collection.

- lattice dimension: 2cm x 8mm
- trellis holes 4cm sq.

Pressure Treated Green:

H50 x W183 x D3 cm | **ALDDOME** Supplied as singles

ALDERLEY LATTICE TRELLIS

An attractive joint framed trellis available in varying shapes and sizes and part of the Valencia Garden Collection.

- lattice dimension: 2cm x 8mm
- trellis holes 4cm sq.

Pressure Treated Green:

H30 x W183 x D3 cm | **ALDSQ1** H60 x W183 x D3 cm | **ALDSQ2** H90 x W183 x D3 cm | **ALDSQ3** H120 x W183 x D3 cm | **ALDSQ4** H180 x W183 x D4 cm | **ALDSQ18** Supplied as singles



ALDERLEY FAN TRELLIS

Featuring a beautifully crafted lattice, the Alderley Fan Trellis is ideal for mounting on fence panels or walls as well as being used with a planter to support plants.

- lattice dimension: 2cm x 8mm
- trellis holes: 4cm sq.
- height to shoulder: 172cm

Pressure Treated Green:

H180 x W60 x D3 cm | **ALDFAN** Supplied as singles



LANDSCAPING & COMPOSTERS



COMPOSTER MEDIUM

This generously sized wooden Garden Composter is essential for every garden, providing insulation, allowing the compost to breathe.

Pressure Treated Green:

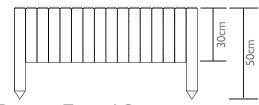
H71.6 x W93 x D93 cm | **CM930** (Capacity: 450 litres)





GREEN LOG EDGING BOARD

The green log edging board makes it easy to create decorative borders in your back garden; perfect for enhancing special features such as flower beds or paths.



Pressure Treated Green: H15 x W100 x D4.4 cm | GLEB150P Pallet quantity: 84

H30 x W100 x D4.4 cm | GLEB300P Pallet quantity: 52



COMPOSTER LARGE

This large wooden Garden Composter is essential for every garden, providing insulation, allowing the compost to breathe.

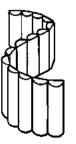
Pressure Treated Green:

H71.6 x W113 x D113 cm | CM1130 (Capacity: 700 litres)



LOG EDGING ROLL

The Log Roll Edging is ideal for border edges or for creating small boundary fencing.



Pressure Treated Green:

H15 x W180 x D3 cm | **GLE150P** Pallet quantity: 72

H22.5 x W180 x D3 cm | GLE225P Pallet quantity: 48

H30 x W180 x D3 cm | GLE300P Pallet quantity: 36



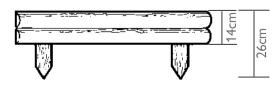
COMPOSTER COVER(FITS ALL SIZES)

Waterproof composter cover designed to fit all composters from Grange. It is ideal for keeping out the wet and retaining the warmth. W122 x D122 cm | **COMPCOV**



HORIZONTAL LOG BOARD

The Horizontal Log Board is ideal for border edges or for creating small boundary fencing.



Pressure Treated Green: H14 x W100 x D7 cm | **HLOGBRD** Pack size: 120



LANDSCAPE POLE

Machine rounded timber pole great for supporting plants and trees or for creating special features for landscaping projects.

 Pressure Treated Green:

 H75
 x DIA8 cm | LP26G

 H120 x DIA8 cm | LP4G

 H160 x DIA8 cm | LP56G

 Pack size: 20



FIXING SPIKE

The fixing spike can be used in numerous garden applications from securing log edging to defining building plots.

Pressure Treated Green:

H45 x W3.1 x D3.1 cm | **FIX32G** Pack size: 100



TREE POLE

Machine rounded timber ideal to use as a plant or tree support. **Pressure Treated Green:** H150 × DIA4 cm | **RPOLE540G** H180 × DIA4 cm | **RPOLE640G** Pack size: 12 H180 × DIA6 cm | **RPOLE6G** H240 × DIA6 cm | **RPOLE8G** Pack size: 20

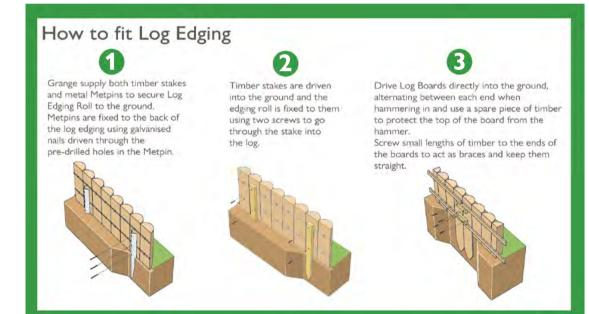


DAHLIA STAKE

Dahlia stakes are square cut pressure treated pieces of timber which are best used to support your plants or trees.

Pressure Treated Green:

H120 x W2.5 x D2.5 cm (*25) | **GS4G** H150 x W3.1 x D3.1 cm (*25) | **GS531G** H180 x W3.1 x D3.1 cm (*10) | **GS631G** H180 x W2.5 x D2.5 cm (*10) | **GS6G** *Banded quantities





SAWN NEW RAILWAY SLEEPER

A large piece of timber in the design of a classic railway sleeper. Use for garden edging and creating steps, raised terraces or beds.

Pressure Treated Green:

H20 x W120 x D12 cm | **SSS12** H20 x W240 x D12 cm | **SSS24** Pack size: 24



RUSTIC LANDSCAPE SLEEPER

Rustic landscape sleepers are the most economical way of building a raised bed, pathway or retaining wall.

Pressure Treated Green:

H10 x W120 x D12.5 cm | **RUSTSL12** Pack size: 30



TRELLIS OBELISK Ideal for growing runner beans or other climbing plants. Pressure Treated Green: H179.8 x W53.1 x D53.1 cm | TRELOB

Posts and Accessories

イ FSC





TULIP PALISADE PANEL POST

The Tulip Palisade Post has been specifically designed to suit the Tulip Palisade Fence with pre-cut grooves perfect for slotting panels.

Pressure Treated Green:

H150 x W7.5 x D4.8 cm | **PALEPTUL5** Pack size: 18

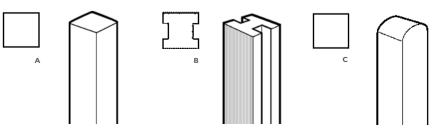


ELITE GROOVED FENCE PANEL POST

This post has a rounded top and features and decorative grooving on the front and back to complement the Elite range of trellis and fencing.

Pressure Treated Green:

H180 x W7 x D7 cm | **EPO6** H240 x W7 x D7 cm | **EPO8** Supplied as singles





ROUND TOP PALISADE POST

The Round Top Palisade Post is ideally used with the Round Top Palisade Panel to give the look of a seamless fence run.

Pressure Treated Green:

H150 x W7 x D7 cm | **RTPPOST** Pack size: 48



ELITE FENCE PANEL POST

A chunky 95 mm square post that is planed for a contemporary look and feel.

Pressure Treated Green:

H180 x W9.5 x D9.5 cm | EPO64 H240 x W9.5 x D9.5 cm | EPO84 H270 x W9.5 x D9.5 cm | **EPO94** Supplied as singles

POST OPTIONS

- ELITE POSTS DESIGNED TO COMPLIMENT THE ELITE RANGE OF PANELS AND TRELLIS.
- - TIMBER H POST MATCHES THE ELITE PANELS AND TRELв. LIS.
 - ROUNDED ELITE POST ROUNDED AND GROOVED ON с-BOTH SIDES




CHAMFERED POST GREY

Designed especially to compliment our grey fence panels.

Dove Grey:

H240 x W9 x D9 cm | POCHAMGRY81 Supplied as singles



ELITE GROOVED FENCE PANEL H POST

The 'H' shaped post allows for fence panels to easily slot in place without

the need for metal U-clips. *This product is not suitable for the Contemporary style panels

Pressure Treated Green: H180 x W9 x D9 cm | **POH64** H240 x W9 x D9 cm | **POH84** Supplied as singles





TIMBER FENCE PANEL POST 100MM SQ

The 100 mm square timber post is sturdy and ideal for when a more robust panel is needed. **Dark Brown:** H180 x W10 x D10 cm | **PO64** H240 x W10 x D10 cm | **PO84** H300 x W10 x D10 cm | **PO104 Pressure Treated Green:**

H240 x W10 x D10 cm | **P084G** Pack size: 12

TIMBER FENCE PANEL POST 75MM SQ

The standard Grange 75 mm square post is pressure treated brown for greater protection against wood rot and decay. This post is ideal for use with fence panels and gates.

Dark Brown:

H180 x W7.5 x D7.5 cm | **PO6** H240 x W7.5 x D7.5 cm | **PO8** Pack size: 48 H300 x W7.5 x D7.5 cm | **PO10** Pack size: 15



TIMBER FENCE PANEL POST 50MM SQ

This 50 mm square post is the smallest post available in the range. Ideal for use with smaller items such as trellis.

Dark Brown:

H180 x W5 x D4.7 cm | **PO62** H240 x W5 x D4.7 cm | **PO82** Pack size: 48

TIMBER FENCE PANEL POST 75MM SQ

This post is ideal for use with fence panels and gates.

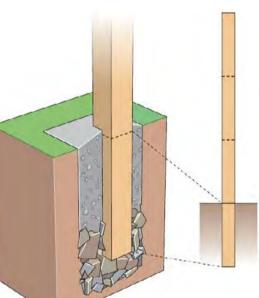
Pressure Treated Green: H180 x W7.5 x D7.5 cm | **PO6G** H240 x W7.5 x D7.5 cm | **PO8G** Pack size: 15

INSTALLING POSTS DIRECTLY INTO THE GROUND

If the posts are to be installed directly into the ground ensure that 1/4 of the total height of the post is below ground level.

Hardcore or brick rubble can be used to fill the bottom of the hole. Top off the hole with a concrete mix such as **MetCrete**.

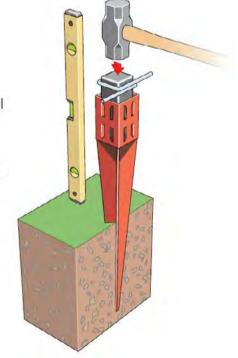




INSTALLING POSTS USING METPOST POST SUPPORT SPIKES

Using a Metpost Driving Tool and a sledgehammer, drive the spike into the ground using short firm strokes. Regularly check the vertical alignment using a spirit level.

NB. when using spikes take care to avoid underground services.



Accessories



6" TRELLIS CAPPING RAIL

Provides a neat top to your trellis. **Pressure Treated Golden Brown:** H183 x W4.1 x D1.7 cm | **CAPPINGS**

Pack size: 10



TIMBER GRAVEL BOARD

Ideal to use with traditional styles of fencing. **Pressure Treated Golden Brown:** H15 x W183x D2.2 cm | **TGB6** Pack size: 49 **Pressure Treated Green:** H15 x W300 x D2.2 cm | **TGB10G**

Pack size: 10



BALL FINIAL POST CAP

This post cap adds a decorative feel to a number of fence panels.

Dipped Brown: 1. H13.5 x W10 x D10 cm | BALLPC Pack size: 20

ELITE BALL FINIAL POST CAP

Pressure Treated Green: 2. H10 x W10 x D10 cm | EBALLPCG Pack size: 20



FEATHEREDGE CAPPING RAIL

Provides a neat top to the featheredge panel system.

Pressure Treated Green: H183 x W5 x D2.7 cm | **CAPNGFE** Pack size: 10

HINGE SETS



ELITE PANEL SIDE STRIP

Use the side strip to extend the width of your fence panels to 183 cm for a perfect fit with current posts and gravel boards.

Pressure Treated Green:

H180 x W4 x D1.5 cm | **EPSS** Pack size: 10

HOOK & BANDHINGES & RING HANDLE | **CHBGKIT**

Pack contains: 2x CHB Hinges 10", 2 x Hook Plates, 1x Latch Set, Screws Pack size: 10

HINGE & AUTO LATCH FITTINGS KIT | **THKIT**



Pack contains: 2x T Hinges 10", 1x Auto Latch , Screws Pack size: 10 $\,$

TIMBER GATE IRONMONGERY SET | **SEIRON**

Pack contains: 1x Oval Padbolt, 2x Cranked Hook & Band Strap, Hinges 10", 1x Ring Latch 6" Pack size: 10



These post caps are designed to suit

9x9cm / 9.5x9.5cm and 10x10cm

HEAVY DUTY POST CAP

 As well as adding a decorative feel this also adds extra protection to your post.
 Pressure Treated Golden Brown: H2.2 x W12 x D12 cm | PCHD55
 Pressure Treated Green: H2.2 x W12 x D12 cm | PCHD55G
 Pack size: 50

FLAT POST CAP

2. This post cap adds a decorative feel to a number of fence panels.
Pressure Treated Golden Brown:
H2.2 x W10 x D10 cm | PC22
Pressure Treated Green:
H2.2 x W10 x D10 cm | PC22G
Pack size: 100



FSC

posts.

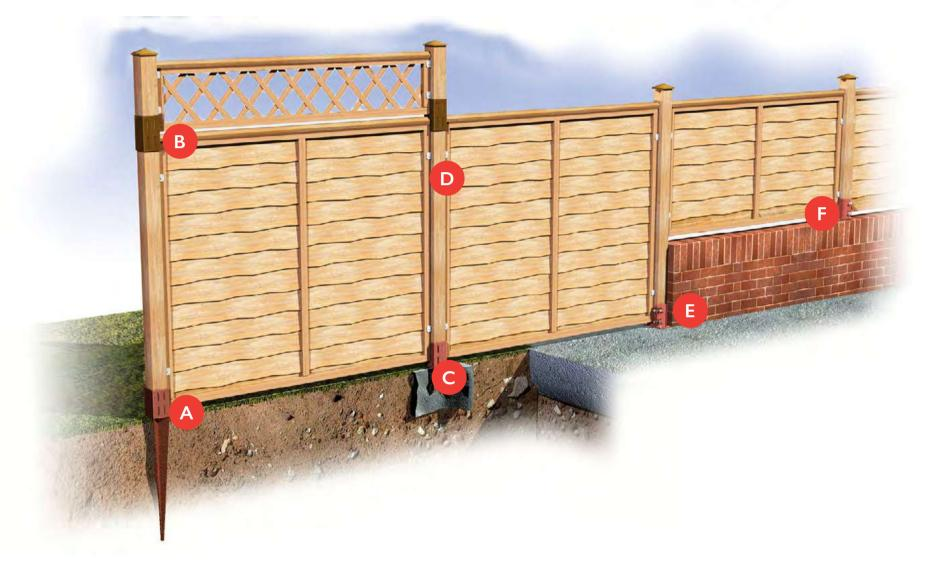
2

12

FSC

Metpost





A. SPIKE

For use in soil to help support and erect fence panels and structures. Available in a range of styles; Wedge Grip, System 2 and Plain Box as well as a range of sizes to suit your project.

B. POST EXTENDER

Raises the height of an existing fence panel post to allow for the fitting of trellis.

C. CONCRETE-IN

For use in areas where a spike is impractical or simply an alternative. Use with POSTFIX concrete to help support and erect fence panel posts. Available in Wedge Grip and System 2.

D. METCLIPS

An easy way to secure trellis and fence panels to timber posts.

E/F. BOLT DOWN

The wall anchor is ideal for installing posts onto an existing wall while the bolt down support is great for fixing posts (including Pergolas and Arches) on an existing concrete base. The Flush Fit version allows posts to be placed alongside a wall.

Post Supports and Accessories



WEDGE GRIP: SYSTEM 2

System 2's secure twin bolt mechanism is ideal for large projects such as pergolas and decking.

1. 75 mm post: 600 mm spike | **1006**

(Height:75cm - Width: 6cm) **2.75 mm post: 750 mm spike | 1007** (Height: 75cm - Width: 7.5cm) Pack sizes: 10

3. 100 mm post: 750 mm spike | **10032** (Height: 75cm - Width: 10cm) Pack sizes: 5



POST SUPPORT: THE WEDGE GRIP

Ideal for fencing projects, the Wedge holds each post in a vice without the need for nails or screws.

1. 75 mm post: 600mm spike | **1106** (Height: 75cm - Width: 6cm)

2. 75 mm post: 750mm spike | **1107** (Height: 75cm - Width: 7.5cm) Pack sizes: 10

3. 100 mm post: 750mm spike | **11032** (Height: 75cm - Width: 10cm) Pack sizes: 5

POST SUPPORT: PLAIN BOX

Suitable for easy post removal and replacement.

50 mm post: 450 mm spike | 1104
 (Height: 45cm - Width: 5cm)
 50 mm post: 450 mm Spike with ext box | 1105
 (Height: 45cm - Width: 5.1cm)
 Pack sizes: 10

2




REPAIR SPUR

Repair a broken or rotten post which has previously been concreted into the ground. 1. Wedge Grip for 75 mm: 78 mm posts | **1153** (Height: 45cm - Width: 7.8cm) 2. Wedge Grip for 99 mm: 103 mm posts | **1154** (Height: 53cm - Width 10.3cm) Pack sizes: 10

****METPOST 'SPIKE' POST SUPPORTS WARNING****

2




WALL ANCHOR

A simple way to add height to a wall. Systems 2 for 73–78 mm posts | **5110** (Height: 32cm - Width: 7.5cm)

Pack sizes: 10

SITING YOUR METPOST SPIKES ALWAYS CHECK THE LOCATION OF UNDERGROUND SERVICES - WATER PIPES AND ELECTRICITY CABLES BEFORE USING METPOST 'SPIKE' POST SUPPORTS





CONCRETE-INS

Plan the position of your posts when laying concrete and bed in the Concrete-In Anchor before it sets.

1. Wedge Grip for 73–78 mm posts | **1123**


(Height: 37.3cm)

2. Wedge Grip for 99–103 mm posts | **1124** (Height: 31.4cm)

3. System 2 for 73–78 mm posts | 2123
(Height: 37.3cm)
4. System 2 for 99–103 mm posts | 2124
(Height: 31.4cm)

Pack sizes: 10





FLUSH FITTING BOLT DOWNS

Enables you to site a post against a wall. 1. System 2 for 73–78 mm posts | **3110** (Height: 9cm - Base: 15cm) 2. System 2 for 99–103 mm posts | **4110** (Height:11.4cm - Base: 17cm) 3. Wedge Grip for 73–78 mm posts | **3111** (Height: 9cm - Base: 15cm) 4. Wedge Grip for 99–103 mm posts | **4111** (Height: 11.4cm - Base: 17cm) Pack sizes: 10

BOLT DOWNS

Plan the position of your Bolt Downs. Secure your surface using Anchor Bolts.


1. System-2 for 73–78 mm posts	1040
(Height: 15cm - Base: 15cm sq.)	
2. System-2 for 99–103 mm posts	1041
(Height: 15cm - Base: 17cm sq.)	
3. Wedge Grip for 73–78 mm posts	1140
(Height: 15.5cm - Base 15cm sq.)	
4. Wedge Grip for 99–103 mm posts	1141
(Height: 15cm - Base 17cm sq.)	
5. Plain Box for 50 mm posts	1142
(Height: 12.6cm - Base: 15cm sq)	
6. Bolt Down Anchor for 95 mm pos	sts (Galvanised) BDAP95G
(Height: 15cm)	
Pack sizes: 10	





GALVANISED POST SUPPORTS

Provides a corrosion and rust resistant barrier, ensuring a long lasting post support. Pergola Anchor 95 mm posts: 750 mm spike | **PA9545G** Pack size: 10



METPOST FIXING CLIPS

- 1. U-shaped clip 41 mm | **1108**
- 2. U-shaped clip 46 mm | **1109**
- 3. U-shaped clip 52 mm | **1110**
- 4. L-shaped clip 50 mm x 25 mm x 25 mm | 1111
- 5. U-shaped trellis clip 32 mm | 1114
- Pack sizes: 250



GRAVEL BOARD CLIPS

1. Gravel Board Clip 25 mm | **1112**

2. Arris Rail Bracket 220 mm | **11131**

Pack sizes: 50

& ARRIS RAIL BRACKETS

1

METPINS Log Roll Pin (Galvanised) 25 x 450 mm | 702 Pack size: 50



1

Facilitates driving post supports into the ground.

1. For 75 mm Box 58 x 180 mm | **332** 2. For 100 mm Box 78 x 190 mm | **442** Pack sizes: 10



POST EXTENDER Raises the height of an existing post. 75 x 180 mm | **162** 100 x 180 mm | **1644** Pack sizes: 10



CONCRETE FP-ECOFIX

A Carlton 20kg bag of fast setting concrete made from sustainable materials and safe to use with concrete, wooden and metal posts | **POSTFIX** Pack size: 70



EXTRA BOLTS

Anchor bolts: M8 x 65 mm long in packs of 4 | **ANCBOLT** Pack size: 10 (4 bolts in each pack)

Additional Information

Understanding characteristics of timber

It must be remembered that timber is a natural product and will be subject to movement and weathering as it seasons. It is not uncommon for small splits to occur (called shakes) in timber when drying, and for warping when timber is allowed to dry too rapidly. These will normally go back when humidity rises. This is nature at work and should not be considered as a fault. Acceptable limits are defined in the relevant British Standards. For further information on characteristics on timber, visit our website www.grangefencing.co.uk.

Pressure treatment disclaimer

We are committed to using a pressure treatment method across our full range of timber products to provide a superior approach to wood preservation and eliminate the need for costly and time-consuming maintenance. Should the pressure treated wood be cut, drilled or notched, we recommend that a cut end treatment be applied to ensure the effectiveness of the treatment. Paints, wood stains and water repellent can be applied however we recommend you closely follow the instructions on the packaging.

CONDITIONS OF GUARANTEE

a] should the pressure treated wood be cut, drilled or notched, a cut end treatment must be applied to ensure the effectiveness of the treatment. (Note: cutting the wood is considered a modification which will render the guarantee null and void).

b] Paints, wood stains and water repellent can be applied - however, we recommend you closely follow the manufacturer's instructions.

c] Any product modification will render the guarantee null and void.

d] The guarantee covers the cost of replacement goods only.

e] Grange cannot be held liable for any damages or injuries of any kind resulting from incorrect use, assembly or siting of the products. Where supplied, instructions and directives should be followed carefully.

f] Retain proof of purchase in order to claim on this guarantee.

These conditions do not affect your statutory rights.

Full T&C's can be found <u>HERE</u>.

TIMBER TREATMENTS

IMPRALIT KDS Pressure treated green

KORASIT KS +brown paste

IMPRALIT TSK +farb paste pinia Pressure treated golden brown

TERMS AND CONDITIONS Disclaimer

Grange cannot be held liable for any damages or injuries of any kind relating from the incorrect use, assembly or siting of the products described in this brochure. All dimensions are approximate as the characteristics of timber can alter sizing. We advise for you to wait until you have received and erected your product before preparing the instillation of your footprint area as dimensions may have variations due to improved product specification and development which is subject to change without notice.

Copyright

© Copyright 2021 Grange Fencing LTD. All rights reserved. In line with the company's policy of continuous improvement, the right is reserved to change and improve product design without prior notice. All dimensions quoted are approximate and subject to change.

All products and related emblems features are trademarks of Grange Fencing LTD.

STOCKIST INFORMATION

STEP DISPLAY KITS

A kit containing the stand, POS signage and A4 individual product cards (where applicable).



FLEXSDSET | Step display set with flexible stock line-up

Please contact your area manager for advice on which products are suitable for your branch.



GSLSDSET | Step display set with fixed GSL Ranged stock line-up

Panels included: 1x GSL, 1x GSLBT, 1x GSLLT

MINI-STEP DISLAY

MINISDSET | A self-assemble step display designed for branches where it is not possible to host a full sized unit. The mini-step display is designed to fit on counter tops or indoor display areas, featuring a SFEP, GSL, GSLBT and GSLLT panel.



SIGNS / BANNER

Promotional signage and banners, please speak to your local area sales manager for availability.



Evel

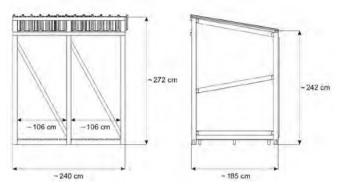
ely from Grang

SRS BAYS - LIMITED STOCKS ONLY

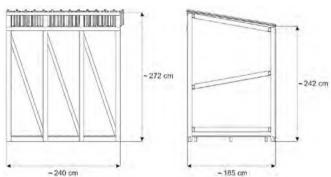
A merchandising unit perfectly suited for decorative and value added products.



DISPLAYSRSDBAYROOF | Double Bay SRS Stand



DISPLAYSRSTBAYROOF | Triple Bay SRS Stand





METPOST DISPLAY STAND

A kit containing the stand, POS signage and A4 individual product cards (where applicable).



METDISPSTAND | Metpost Stand H206cm x W106cm x D74cm

Stock profile can be customised to customer requirements. Minimum order quantity required of 112 units in addition to item code 1109 (250 pieces per unit) Please speak to your Area Sales Manager or Customer Support for further details.

Recommended	d stock profile:		
CODE	DESCRIPTION	SIZE	QUANTITY
1104	PLAIN BOX	50 × 450MM	Х 9
1106	WEDGE GRIP	75 X 600MM	X 9
1107	WEDGE GRIP	75 X 750MM	× 9
11032	WEDGE GRIP	100 X 750MM	× 9
10032	POST SUPPORT SYSTEM-2	750 X 100MM SQ	× 9
1006	POST SUPPORT SYSTEM-2	750 X 60MM SQ	× 9
1007	POST SUPPORT SYSTEM-2	750 X 75MM SQ	× 9
1153	REPAIR SPUR (RED)	75 X 78MM	× 9
1142	PLAIN BOX (BOLT DOWN)	50MM	× 5
1140	BOLT DOWN WEDGE GRIP (BOLT DOWN)	75MM	× 5
1040	BOLT DOWN SYSTEM-2 ANCHOR (RED)	75MM	× 5
3111	FLUSH FIT WEDGE (BOLT DOWN)	75MM	× 5
3110	FLUSH FIT SYSTEM-2 (BOLT DOWN)	75MM	× 5
332	DRIVING TOOL	180 X 580MM	× 5
702	LOG ROLL PIN (GALV)	25 X 450MM	× 10
1109	U-SHAPED CLIP	46 M M	× 250



DID YOU KNOW



Grange is the exclusive home of **Metpost**, the leading brand of metal fence post supports and fencing accessories.

When buying your fencing 'DON'T FORGET YOUR METPOST'